

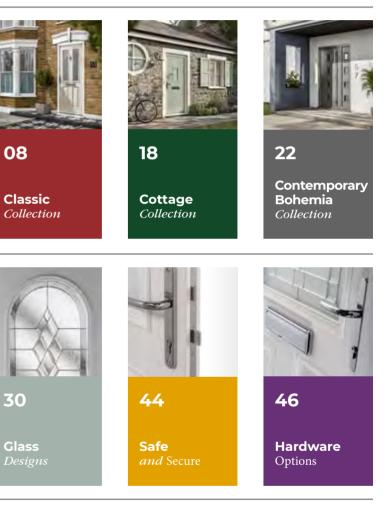
Make a great first impression with a beautifully designed and high quality composite door. The door of choice amongst homeowners worldwide for 25 years. The Composite Collection provides you with an entrance door that not only looks exquisite but is also durable and robust. With such a wide choice of door styles, glazing designs, colours and hardware options to choose from, you're sure to find the perfect door for your home.

Why Choose a Composite Door? 04 Composite Door Benefits Choose Your Door Style 06 Door Collections Overview Choose Your Options 28 Colour Options

**Maintain** *Your* Door



**Door** *Maintenance* 



## **Composite** *Door* Benefits

Our composite door is a breakthrough in door technology, combining proven levels of high security with stunning aesthetics. Quite simply, it's a door with superior strength and style.



#### Exceptionally Durable

The high impact Glass Reinforced Polyester (GRP) skin offers exceptional durability and will maintain its appearance against everyday knocks and scratches. Unlike other doors, they don't warp, split or twist.



#### Simply Stunning

To complement your home, every door is designed with symmetry and balance in mind. Using modern technology, the detailed embossed woodgrain finish, developed from oak tree grain, creates a beautifully authentic appearance.



#### Low Maintenance

Thanks to its waterresistant coating, there is no need to repaint or varnish your door; a quick and easy wipe with a damp and dust-free cloth will keep your door looking brand new. For further details see page 48.



#### Safe and Secure

Holding the highest accreditations for quality and security, you can have peace of mind that the door construction – with its rigid polymer subframe, high density CFC-free polyurethane foam core, integral security board and high impact GRP skin – will keep your property safe and secure.



#### High Security Locking Systems

All our composite doors are enhanced with an insurance approved high security multipoint locking system as standard, ensuring your family and home are fully protected. See page 45 for further details.



## Manufactured to the Highest Standards

Hurst doors are CE marked and fully accredited to meet the criteria of BS:EN 6375, PAS 24:2016 for weather and security performance certification, Q-mark for enhanced security as well as Secured by Design, a police initiative backed by the Home Office Crime Prevention Unit.



The above accreditations have been awarded to Hurst Plastics Ltd (Hurst Doors).







#### **Excellent Insulation**

19% more thermally efficient than a 48mm solid timber core composite door, you can be assured your door is keeping the warmth in and the cold out, thereby saving money and reducing emissions. In addition, with such excellent insulation properties, outside noise will be kept to a minimum too.




#### Excellent Weatherproofing

Designed with water resistant polymer composite rails to protect the core, your Glass Reinforced Polyester (GRP) skin door won't suffer from water ingress which can result in skin delamination and other functional problems of some lesser products.

## Door Collections

Our featured Classic, Cottage and Contemporary Bohemia collections all offer something unique and are available in a variety of colours and styles to suit any home.





06

22

Contemporary Bohemia Collection



Bohemia Long Bohemia Three Rectangle Rectangles Page 23

Page 23

Bohemia Four

Rectangles

Page 23

Bohemia Eclipse Page 23





Bohemia Mid Page 23



Bohemia Twin

Page 23



Select Solid Page 25



Select Long Rectangle

Page 25

Rustic Cottage

Diamond

Page 21

Composite

Page 15

Half Moonray



Composite Half Moon Three Page 15



Composite Six Solid Page 17



Composite Six/Two Page 17



Composite Six/Four Page 17



Stable Diamond Page 21



Stable Rectangle Page 21



Stable Small Rectangle Page 21




Select Wishbone Solid Page 25

Where the door style allows, some glazing options can be aligned left or right as well as centrally. Please ask for more details.

## Classic Collection

A range of versatile styles to suit any property that bring classic designs into the modern day and add a touch of style and sophistication to your home.







**Composite Four** Colour Black **Glass** Platinum Elegance Furniture Chrome

**Composite Four Colour** Premium Dusty Grey Glass Prairie Zinc Furniture Chrome



**Composite Four** Colour Premium Cream **Glass** Platinum Diamond Furniture Chrome

**Composite Four Colour** Premium Peacock Blue **Glass** Dorchester Green Furniture Chrome





**Composite Four** Colour Chartwell Green Glass Murano Green Furniture Chrome



**Composite Four** Colour Red **Glass** Harmony Onyx Furniture Chrome

#### **Composite Four**

Our most popular door design incorporates two glazed panels which, when combined with either a classic or contemporary glass design, makes a stunning door for your home.



#### Harmony Onyx

Our Composite Four range is available with the following glazing cassette design options:







Edwardian

09

#### Composite Crown

A favourite of the Edwardian era and still going strong today, the timeless design of the Crown with its distinguishable top quarter glazed panel, is perfectly positioned to brighten the darkest of hallways.









Composite Crown Colour Premium Purple Violet Glass Sandblasted Clear Number Furniture Chrome

Composite Crown Colour Green Glass Resin Fleur Furniture Chrome



Composite Crown Colour Premium Silk Grey Glass Cotswold Furniture Chrome

Composite Crown Colour Premium Slate Grey Glass Monza Furniture Chrome



Choose Your Hardware See page 46





Composite Crown Colour Blue Glass Kara Brass Furniture Cold

Composite Crown Colour Premium Traffic Blue Glass Fusion Jewel Blue Furniture Chrome





#### **Composite Half**

With its large glazed panel, this popular elegant design is ideal for those that want their entrance way to be filled with natural light. Suiting most properties, this style is a great choice for a front or rear door.





Composite Half Arched Colour Rosewood Glass Kara Brass Furniture Gold

Composite Half Arched Colour Blue Glass Platinum Diamond Furniture Chrome





Composite Half Georgian Colour Premium Duck Egg Glass Minster Furniture Chrome

Composite Half Colour Anthracite Grey Glass Lunna Furniture Chrome





#### Composite Half Arched Georgian Colour Red

Glass Minster Furniture Chrome



#### Composite Half Colour White Glass White Mini Blind

Furniture Chrome

#### Enclosed Mini-blind

Perfect when added privacy is essential.



Mini-blinds have a simple control mechanism to be raised or tilted with one hand. This system uses a magnetic tab rather than a traditional cord so is completely safe to use around children.



The white mini-blind is enclosed between two panes of glass so never requires painting and is protected from dust and damage. They are a stylish finishing touch to any external door.



#### Composite Half Moon

This door offers one or three glazed panels, depending on your needs. Suiting period and modern properties alike, this classic design can be given a modern-day twist by combining it with contemporary glass to make an inviting entrance door.







Composite Half Moon Three Composite Half Moonray Colour Blue Glass Kara Blue Furniture Chrome

Colour Red Glass Minster Furniture Chrome





**Composite Half Moon Colour** Premium Dusty Grey **Glass** Monza Furniture Chrome

Composite Half Moon Three Composite Half Moon Colour Premium Reed Green **Glass** Platinum Elegance Furniture Chrome







**Colour** Premium Silk Grey Glass Sandblasted Clear Number Furniture Chrome



Composite Half Moon Three **Colour** Premium Purple Violet **Glass** Murano Purple Furniture Chrome

#### Composite Six

Whether featured as a solid door or teamed with either a traditional or modern glass, this elegant, ageless classic will add a touch of style and sophistication to any home. Choose from two glazed panels to provide more privacy, or four glazed panels which will flood your hallway with natural light.



1







1

Composite Six Solid **Colour** Premium Buttercup Yellow Furniture Chrome

Composite Six/Four Colour Anthracite Grey Glass Prairie Zinc Furniture Chrome

 $\diamond$ 



Composite Six/Two Colour Chartwell Green **Glass** Murano Green Furniture Chrome

Composite Six/Two Colour Premium Pastel Violet **Glass** Simplicity Zinc Furniture Chrome





Composite Six/Four Colour Premium Pastel Blue Glass Trieste Furniture Chrome



Composite Six/Four Colour White Glass Clarity Zinc Furniture Chrome




Composite Six/Two Colour Premium Candy Red **Glass** Platinum Elegance Furniture Chrome



## **Cottage** *Collection*

Offering a warm and cosy feel, our Cottage Collection doors fit perfectly with any urban or rural home. Providing a rustic charm with the true aesthetics of a wooden door, the collection includes three styles of door leaf: Cottage, Rustic Cottage and Stable Door.







Cottage Solid Colour Premium Reed Green Furniture Heritage Antique Black

Cottage Small Rectangle Colour Premium Dusty Grey Class Scotia Zinc Furniture Heritage Antique Black



Cottage Four Rectangles Colour Premium Silk Grey Glass Lunna Furniture Heritage Antique Black Cottage Three Rectangles Colour Premium Duck Egg Glass Platinum Elegance Furniture Heritage Antique Black





Cottage Rectangle Colour Oak Glass Kara Brass Furniture Gold

#### Cottage

Our traditional Cottage leaf features carefully designed grooves that run from the bottom to the top of the door to replicate the authenticity of a traditional, wooden cottage door.

Cottage not available in Chartwell Green or Anthracite Grey unless a Premium colour.



#### Rustic Cottage

The Rustic Cottage style features a border around the grooved pattern of the door, helping to create symmetry and balance.









**Rustic Cottage Solid Colour** Anthracite Grey **Furniture** Heritage Antique Black

Rustic Cottage Diamond Colour Premium Powder Blue Glass Bullion Furniture Heritage Antique Black





Stable Rectangle Colour Red Glass Fusion Jewel Red Furniture Heritage Antique Black

Stable Diamond **Glass** Minster Furniture Heritage Antique Black

Colour Oak





Rustic Cottage Rectangle **Colour** Black **Glass** Abstract Zinc Furniture Chrome



Rustic Cottage not available in Standard Blue, Red or Green unless a Premium colour.




Stable Small Rectangle Colour Premium Pigeon Blue **Glass** Digital Furniture Heritage Antique Black

#### Stable Door

Offering style and practicality, the Stable door is constructed specifically with a midrail to form two leaves when it is cut through, allowing the upper leaf of the door to open.

Each leaf is completely surrounded by a rigid subframe providing both security and stability as well as weather protection.



## **Contemporary Bohemia** *Collection*

Designed for the modern home, our stunning collection of door styles will make you the envy of your neighbours. Combined with contemporary glasses, bold colours and stainless steel hardware, you can make a real statement for your home.






Bohemia Eclipse Colour Chartwell Green Glass Brilliance Furniture Contemporary

Bohemia Four Rectangles Colour Premium Powder Blue Glass Alpine Furniture Contemporary



Bohemia Long Rectangle Colour Oak Glass Alpine Furniture Contemporary Bohemia Mid Colour Premium Dusty Grey Glass Harmony Pyramid Furniture Contemporary





#### Bohemia


The perfect pairing for the contemporary home, the Bohemia offers a fresh, modern, flush design that can be combined with architectural hardware and the option of an automatic slam lock. For AV3 lock options see page 43.

Bohemia Three Rectangles Colour White Glass Prairie Zinc Furniture Contemporary



Bohemia Twin Colour Red Class Kara Red Furniture Contemporary





#### Select

With its strong European influence, the newly introduced contemporary Select offers a range of distinctive door styles which feature a horizontal or wishbone grooved pattern for a striking, modern effect.







Select Solid Colour Blue Furniture Contemporary



Select Wishbone Solid Colour Premium Slate Grey Furniture Contemporary

Select Wishbone Solid Colour Premium Pastel Blue Furniture Contemporary

#### All Select doors only available in Premium colours to both sides.





Select Long Rectangle Offset Left Colour Black Glass Alpine Furniture Contemporary




Select Solid Colour Premium Duck Egg Furniture Contemporary



Composite Door Collection

## Feature Sides

Create an exquisite entrance for your home and complement your door with matching full height Feature Side panels. Available in a wide variety of colours and glasses to suit your chosen door.







Composite Four Side Colour Chartwell Green Glass Murano Green

Composite Six Side Colour White Glass Clarity Zinc



1

-17-

-



Bohemia Mid Side Colour Premium Dusty Grey Glass Harmony Hive

**Rectangles Side** Colour White **Glass** Prairie Zinc



**Bohemia Long** 

**Rectangle Side** 

Colour Oak

**Glass** Alpine

**Bohemia Three** 







Rectangle Side

Glass Fusion Jewel Red

Colour Red

**Cottage Small Rectangle Side** 

Colour Premium Dusty Grey







Feature Sides are not available in Chartwell Green or Anthracite Grey unless a Premium colour.

## **Choose** *Your* Colour

Whether you are looking to make a statement by making your front door bold and bright or you would prefer something more traditional and demure to go with the style of your home, our Premium Sprayed Colour Service provides a vast array of colours to complement your glass designs and hardware options.

In addition, the outer frame of the door can be supplied in white or can be colour matched to your door or, if you really want your door to stand out, why not choose an alternative colour.

#### Choose from the extensive RAL range of colours and make your door truly unique.




## What's *Your* Inspiration?

If you want your door to be unique but you're unsure what colour to choose, why not take inspiration from the things you love and that surround you.

It could be the new colour you've painted the hallway or you could be inspired by the colours of your favourite football team, treasured car, cherished coat or even a beloved pet.

Whatever your preference, we have the perfect colour for your door!



#### Standard Colours



#### Standard Plus Colours



#### **Premium** Colours

Buttercup Yellow	Candy Red	<b>Purple Violet</b>	Pastel Violet	<b>Pigeon Blue</b>
RAL 1021	RAL 3018	RAL 4007	RAL 4009	RAL 5014
Traffic Blue	Peacock Blue	Pastel Blue	<b>Duck Egg</b>	Powder Blue
RAL 5017	RAL 5020	RAL 5024	RAL 180 80 10	RAL 240 80 10
Reed Green	<b>Slate Grey</b>	Dusty Grey	Silk Grey	Cream
RAL 6013	RAL 7015	RAL 7037	RAL 7044	RAL 9001

Standard Plus and Premium colours are available at an additional cost. Due to the limitations of printing processes, colour illustrations should be used for guidance only.

## Harmony Glass Collection

**Composite Door** Collection



**Composite Four Colour** Premium Dusty Grey **Glass** Harmony Selena Furniture Chrome

30

The brand new and exclusive Harmony Collection provides contemporary, etched effect geometric designs which cleverly feature on both sides of the double-glazed unit to create an elegant and striking three-dimensional effect.



Bohemia Long Rectangle Colour Anthracite Grey Glass Harmony Verona Furniture Contemporary



If you're looking for a contemporary style that makes a real statement, the new and exclusive Harmony Collection features etched effect geometric designs that are carefully sandblasted onto both sides of a doubleglazed unit and then hand-crafted to create a threedimensional effect, which is both stylish and striking.

The geometric designs, which are reversed on the internal side of the door, ensure a high level of privacy whilst also allowing natural light to flood into your home. In sunlight, these stunning, three-dimensional effect patterns move and refract light beautifully, creating a real focal point for your entranceway.

Harmony

Verona









Harmony

Onyx



- Double glazed sandblasted units, no backing glass required
- Designed to maximise natural light
  - Easy to clean and maintain
- Five beautiful designs that are available in:
  - Composite Four
  - Cottage Mid
  - Cottage Long Rectangle
  - Bohemia Mid
  - Bohemia Long Rectangle
  - Bohemia Select Long Rectangle

## **Glass** Designs

Glass Designs

Lunna

Monza

A fine selection of hand-crafted traditional and contemporary glass styles designed to maximise natural light and provide the ultimate finishing touch to your door.

Outstanding style of glazing Triple and double glazed opti

- Triple and double glazed options Designed to maximise natural light
- Traditional and contemporary choices
- Easy to clean and maintain

Scotia Brass

Scotia Zinc

## Personalise Your Glass

If you have a totally bespoke design in mind or you would like to personalise your door with your favourite photograph, we can take any image and reproduce it straight onto glass using Direct Digital Glass printing (DDG). Ask for more details!

**Door Styles** 

**Composite Door** Collection




**Composite** Four Page 09



**Bohemia Mid** Rectangle Page 23

Also available as Cottage



Trieste





**Deco** (Clear Backing Glass only)



Abstract Zinc



Platinum Elegance Prairie Zinc



Fusion Jewel Black / Beige

Brilliance



Fusion Jewel Blue



**Clarity Brass** 





**Clarity Zinc** 



Simplicity Brass



#### **Door Styles**

#### Glass Designs



Lunna

Monza

Scotia Brass

Scotia Zinc

Trieste

Simplicity Zinc

Platinum Elegance

Prairie Zinc



**Resin Fleur** 

Sandblasted



Prairie Zinc



Murano Black



Simplicity Zinc



Murano Blue



**Clarity Brass** 



Murano Black



Murano Blue



Murano Green



Murano Purple



Kara Green



Kara Grey



Kara Red



Platinum Diamond



#### **Door Styles**

#### **Glass Designs**



Resin Fleur Murano Red

3

Y

ыř,

Sandblasted

36

















#### **Door Styles**

#### Glass Designs



Also available as Cottage







**Bohemia Long Rectangle** Page 23

Also available as Cottage





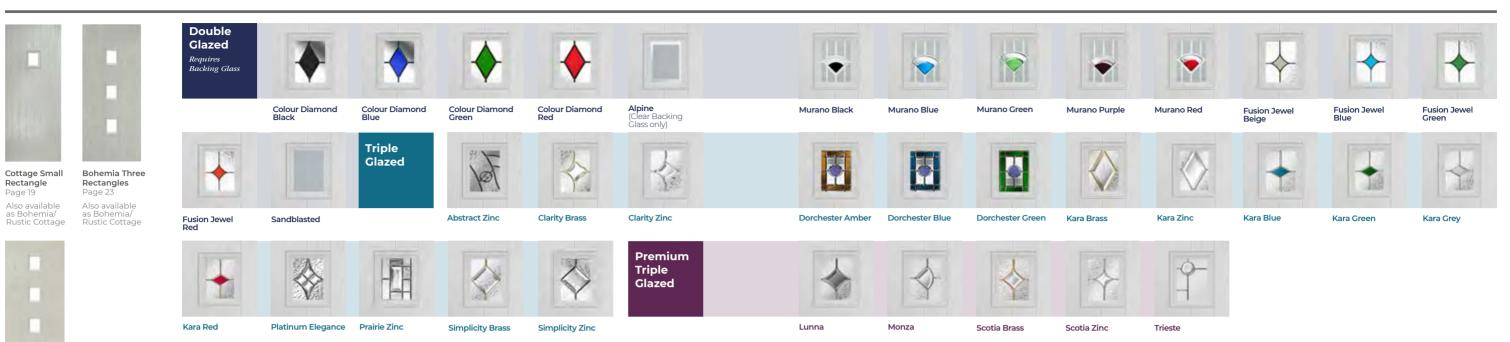
Simplicity Brass

Simplicity Zinc

#### Glass **Obtions**

#### **Door Styles**

#### **Glass Designs**

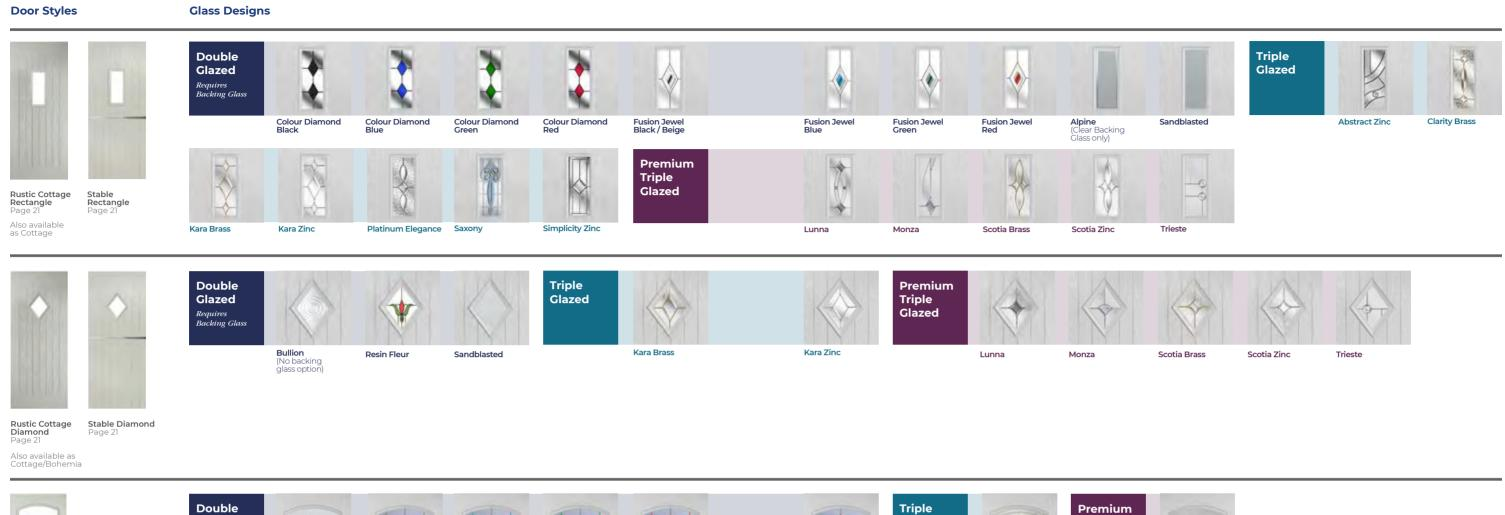



#### Bohemia Four Rectangles Page 23

Also available as Cottage









Composite Crown Page 11

#### **Backing Glasses**


Featured here are four of our most popular backing glasses however additional backing glass options are available upon request but may incur an additional lead time and surcharge, please ask for details.





Minster






Stippolyte









## Safe and Secure

The majority of break-ins are through the front door. Our doors are able to meet the requirements of Secured by Design and feature the best locking systems to keep your home and family fully protected.



#### Secured by Design

Secured by Design is a flagship UK police initiative supporting the use of 'designing out crime' through the use of high-quality innovative products and processes.

In order to achieve Secured by Design status, the Hurst composite door collection has been rigorously tested and adheres to the organisation's strict standards.

Statistics show that when it comes to burglaries in the UK, front doors are the main source of access. Therefore, they need to be made as secure as possible.

Our Secured by Design upgrade meets the national standard for safer homes and is also recognised by most insurance companies.

The Secured by Design standard upgrade includes:

- A security cowl if a letterplate is required
- A safety chain
- A spyhole
- Laminated glass if the door is glazed

#### **Secured by Design**



**Official Police Security Initiative** 

Hurst Plastics Ltd (Hurst Doors) is a member of Secured By Design.

### Locking **Systems**





#### Lever Operated Lock Slam Lock

Doors commonly specified with Lever/Lever and Lever/Pad handles are supplied with a latch operated multi-point locking system as standard.

The lever operated latch system provides instant security and enhanced performance by engaging low friction hook thrust plates, located at the top and bottom of the door, for a smooth, precise operation when the handle lever is lifted. The door is then locked using the key. The lock is positioned halfway up the door.

#### Slam Lock is PAS 24 tested and generally used in conjunction with 'Pull' handles.

The mechanical self-locking system ensures that the door is securely locked against uninvited entry when simply pulled shut. As soon as the door is closed, the automatic latchbolts are secured to prevent them being forced back. From inside, the latchbolts are retracted and the door opened by using a thumbturn, key or door handle. From outside, the latchbolts are retracted and the door opened by a turn of the key which is situated halfway up the door.

### **Cylinders** Standard Cylinder

Meeting the requirements of Secured by Design and PAS 24, all Composite Collection doors come as standard with a Kitemarked euro cylinder which is combined with a cylinder guard to provide a 3 Star security solution.

Made from hardened steel, the cvlinder teamed with cvlinder guard is designed to protect against drilling, picking, twisting and bump attacks.

#### **ABS Ultimate Euro** *Cylinder Option*

The ABS Ultimate 3 Star Diamond Cylinder upgrade option meets the requirements of the British Kitemark, TS007 3\*, Secured by Design and Sold Secure Diamond testing criteria.

Designed to combat against all known methods of attack on a euro cylinder, the ABS Ultimate has built in "Active Cam" technology with an advanced internal locking system that prevents access to the inner workings of the door bolt if snapped on the outside. The ABS Ultimate by Avocet remains secure after forced entry snapping attacks and, in most cases, will still be operable with the key from the inside.

Given this unprecedented level of security on ABS locks, in the unfortunate event that a burglar was able to gain access to your property by snapping the ABS cylinder, then Avocet will pay £1000\* in compensation to the homeowner.

#### All of our engineered locking systems meet the highest standards for enhanced security performance.

This high performance, multi-point



#### Heritage Slam Lock\*

The Heritage Slam Lock will help you achieve a classic door appearance which is both secure and functional. While the Heritage Slam Lock works in a similar way to the Slam Lock, the lock is positioned two thirds of the way up the door.

Simply by closing the door, the top and bottom latches strike the keep and fully engage to become secure deadbolts.

\*Only available in Liniar profile





\*Terms and conditions apply

## Hardware **Options**

A beautiful collection of traditional and contemporary hardware accessories to add the perfect finishing touch to your choice of door.

## **Contemporary** Range

Make your door stand out with our range of quality stainless steel door furniture. Choose from various designs, styles and sizes, that make a stylish contemporary statement for your home.

- Architectural Pull Handles
- Short 800mm
- Medium 1200mm
- Long 1800mm
- Curved Handles
- (Horizontal / vertical)
- Door Knob - Escutcheon
- (With or without finger pull)

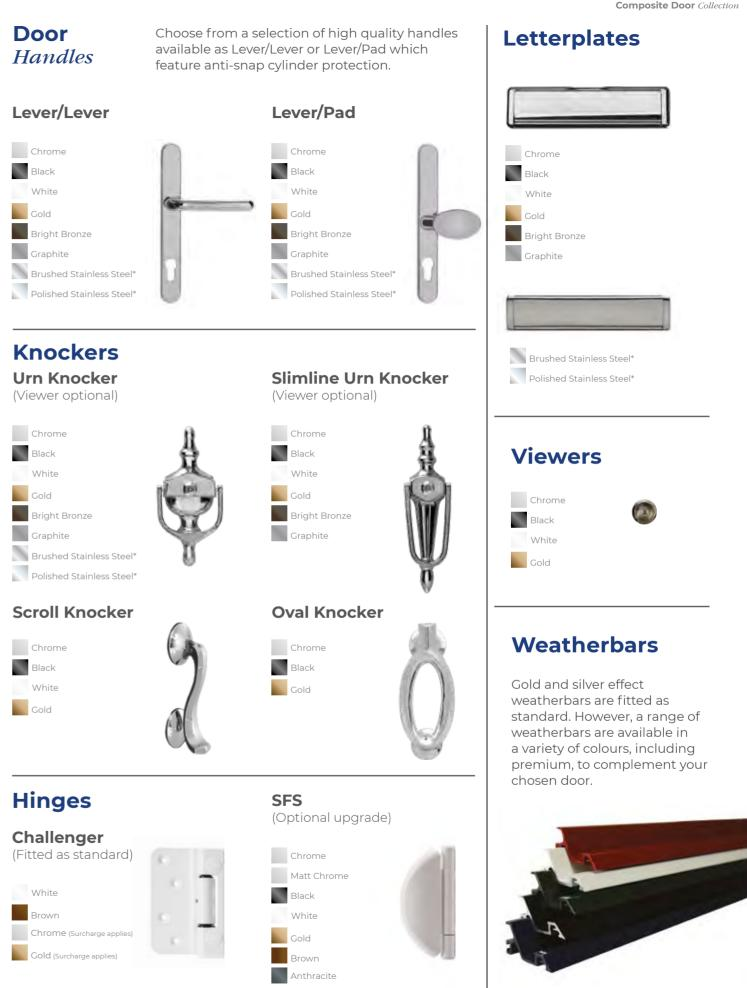


## NEW Heritage Range

Combine beautifully crafted Heritage hardware in Antique Black with your Classic or Cottage door style for an authentic look.

- Letterplate
- Lever / Lever Handle
- Heritage
- Swan
- Lever / Pad Handle
- Decorative Door Knob
- Bullring Knocker
- Escutcheon (With or without finger pull)

















\*All Stainless Steel Furniture incurs a surcharge.



### **Keep your door** *looking great for longer*

Your new composite door is extremely low maintenance and is very easy to clean. How often will depend on where you live. For instance, a coastal or industrialised location, or near a busy road, may mean cleaning is required a little more often.



With a little care and attention, your composite door should continue to look great for years to come! We recommend the following to help you get the very best from your composite door:

#### Cleaning your door

- Wash the door and door frame with warm soapy water and a soft, lint-free cloth to remove grime and atmospheric deposits.
- Never use a pressure washer or steam cleaner.
- Stubborn marks on the door frame may need to be tackled with a specialised PVC cleaner but please ensure you read the cleaning guidelines carefully so as to ensure suitability.
- Under no circumstances should you use any solvent based or abrasive cleaners and avoid the use of any adhesives or tack for temporary fixing i.e. For seasonal or other decorations.

## Maintaining your door

- Once every six months or so, apply a little light engineering oil (such as 3 in 1 oil) on all moving parts of the lock, cylinder and hinges.
- We also recommend that you help protect your door from possible natural thermal distortion by engaging the locking points by simply pulling up the handle each time you shut the door.





# Hurst



To create your perfect Hurst Door visit our online door designer at *burstdoors.co.uk* 

**Enquiries:** Call 01482 790790 *Visit burstdoors.co.uk* 

With reference to product descriptions, colours, styles and features, every effort is made to ensure that the products that we supply correspond as closely as possible to the examples shown in this brochure. Due to the limitations of the photographic and printing processes, colour illustrations should be used as a guide only. Due to a continuous development programme, Hurst Plastics Ltd (Hurst) reserve the right to alter specifications without prior notice. All specifications are correct at the time of going to print. E & OE. This brochure and all content including copy, images and information is the Copyright © of Hurst Plastics Ltd (Hurst) reserve the right to alter specifications are correct at the time of going to print.